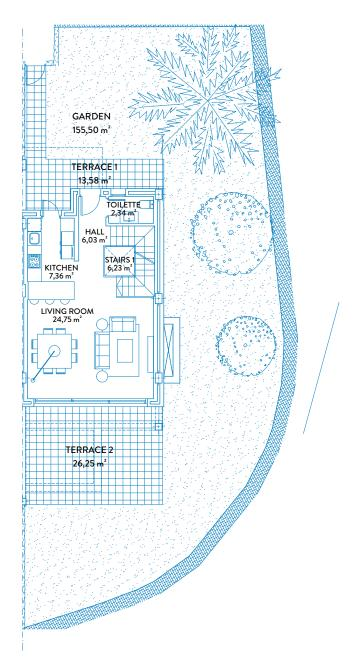


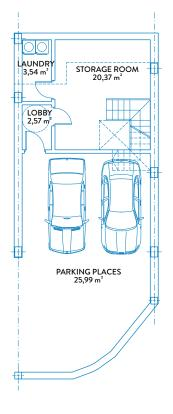




FLOOR PLANS







BASEMENT

GROUND FLOOR



TOWNHOUSE 1 TIPE A2



GROUND FLOOR & BASEMENT



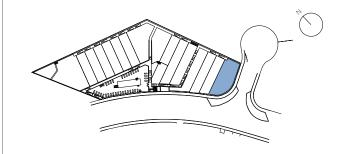
CONSTRUCTED AREAS

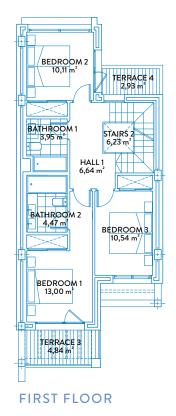
Townhouse area	144,94 m²
Basement area	59,40 m²
Solarium area	46,35 m²
Terrace area	47,60 m²
Garden area	155,50 m²

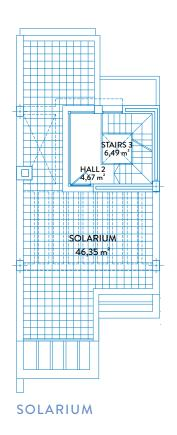
USEFUL AREAS

Townhouse area	112,81	m²
Basement area	52,47	m²

Useful area	124,09 m²
Constructed area	159,43 m²









TOWNHOUSE 1 TIPE A2 FIRST FLOOR & SOLARIUM



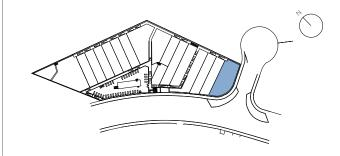
CONSTRUCTED AREAS

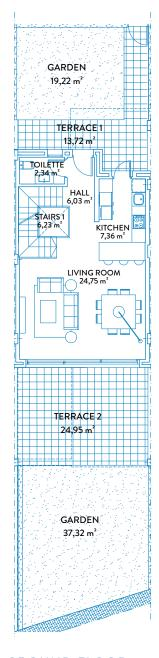
Townhouse area	144,94 m²
Basement area	59,40 m²
Solarium area	46,35 m²
Terrace area	47,60 m²
Garden area	155,50 m²

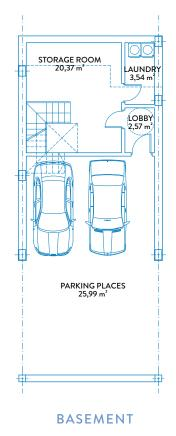
USEFUL AREAS

Townhouse area	112,81	m²
Basement area	52,47	m²

Useful area	124,09 m²
Constructed area	159,43 m²







GROUND FLOOR



TOWNHOUSE 2 TIPE A



GROUND FLOOR & BASEMENT



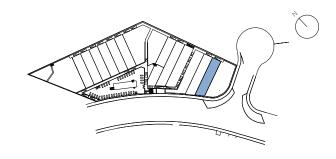
CONSTRUCTED AREAS

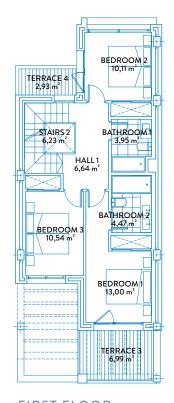
Townhouse area	139,34 m²
Basement area	59,40 m²
Solarium area	46,35 m²
Terrace area	48,59 m²
Garden area	56,54 m²

USEFUL AREAS

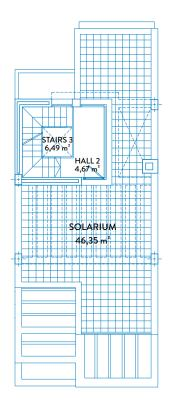
Townhouse area	112,81	m²
Basement area	52,47	m²

Useful area	124,09 m²
Constructed area	153,27 m ²





FIRST FLOOR



SOLARIUM



TOWNHOUSE 2 TIPE A FIRST FLOOR & SOLARIUM



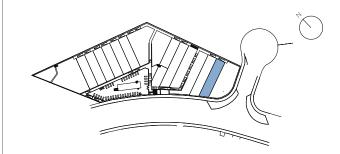
CONSTRUCTED AREAS

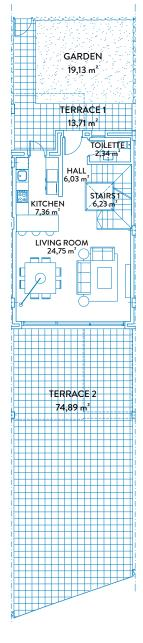
Townhouse area	139,34 m
Basement area	59,40 m
Solarium area	46,35 m
Terrace area	48,59 m
Garden area	56,54 m

USEFUL AREAS

Townho	ouse area	112,81	m²
Baseme	ent area	52,47	m²

Useful area	124,09 m²
Constructed area	153,27 m²







BASEMENT

GROUND FLOOR



TOWNHOUSE 3



GROUND FLOOR & BASEMENT



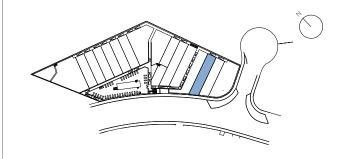
CONSTRUCTED AREAS

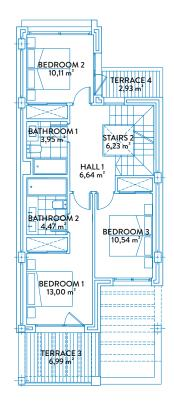
Townhouse area	139,34 m²
Basement area	59,40 m²
Solarium area	46,35 m²
Terrace area	98,52 m²
Garden area	19,13 m²

USEFUL AREAS

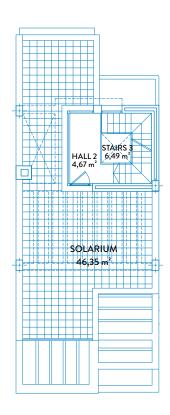
Townho	ouse area	112,81	m²
Baseme	ent area	52,47	m²

Useful area	124,09 m²
Constructed area	153,27 m²





FIRST FLOOR



SOLARIUM



TOWNHOUSE 3 TIPE A FIRST FLOOR & SOLARIUM



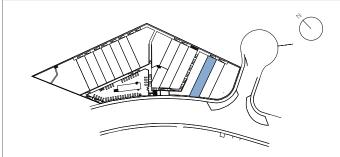
CONSTRUCTED AREAS

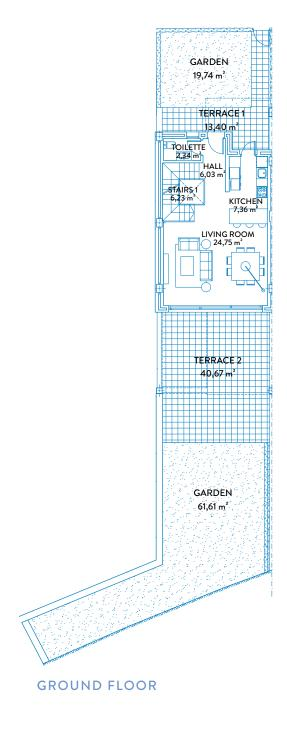
Townhouse area	139,34	m
Basement area	59,40	m
Solarium area	46,35	m
Terrace area	98,52	m
Garden area	19,13	m

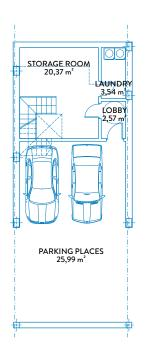
USEFUL AREAS

Townhouse area	112,81 m	2
Basement area	52,47 m	2

Useful area	124,09 m²
Constructed area	153,27 m²







BASEMENT



TOWNHOUSE 4 TIPE A



GROUND FLOOR & BASEMENT



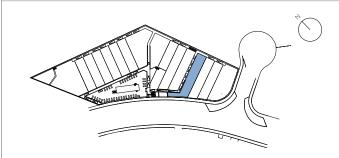
CONSTRUCTED AREAS

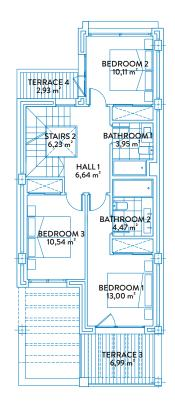
Townhouse area	139,34 m²
Basement area	59,40 m²
Solarium area	46,35 m²
Terrace area	63,99 m²
Garden area	81,35 m²

USEFUL AREAS

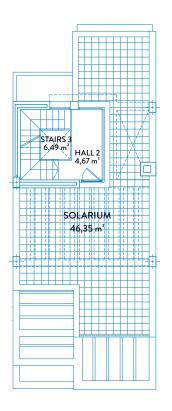
Townhouse area	112,81	m²
Basement area	52,47	m²

Useful area	124,09 m²
Constructed area	153,27 m²





FIRST FLOOR



SOLARIUM



TOWNHOUSE 4 TIPE A FIRST FLOOR & SOLARIUM

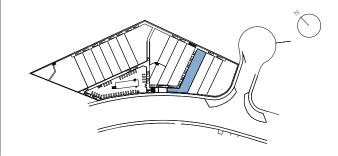


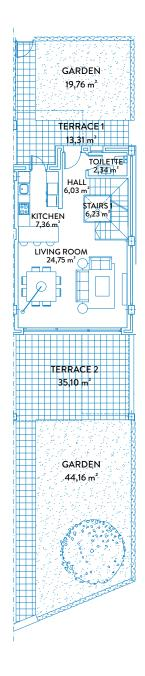
CONSTRUCTED AREAS

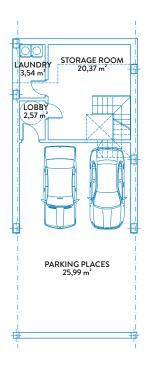
USEFUL AREAS

Townhouse area	112,81	m²
Basement area	52,47	m²

Useful area	124,09 m²
Constructed area	153,27 m²







BASEMENT

GROUND FLOOR



TOWNHOUSE 5 TIPE A



GROUND FLOOR & BASEMENT



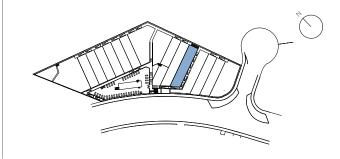
CONSTRUCTED AREAS

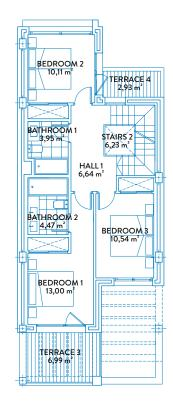
Townhouse area	139,34 m²
Basement area	59,40 m²
Solarium area	46,35 m²
Terrace area	58,33 m²
Garden area	63,92 m²

USEFUL AREAS

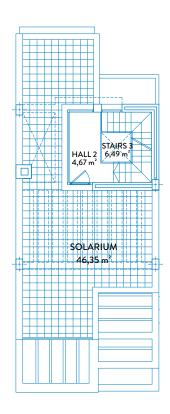
Townhouse area	112,81	m²
Basement area	52,47	m²

Useful area	124,09 m²
Constructed area	153,27 m²





FIRST FLOOR



SOLARIUM



TOWNHOUSE 5 TIPE A FIRST FLOOR & SOLARIUM



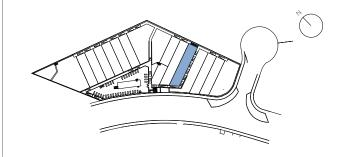
CONSTRUCTED AREAS

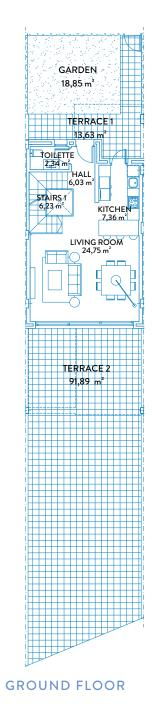
т і	139,34 m ²
Townhouse area	,
Basement area	59,40 m ²
Solarium area	46,35 m ²
Terrace area	58,33 m ²
Garden area	63,92 m ²

USEFUL AREAS

Townhouse area	112,81 m	2
Basement area	52,47 m	2

Useful area	124,09 m²
Constructed area	153,27 m²







BASEMENT



TOWNHOUSE 6 TIPE A



GROUND FLOOR & BASEMENT



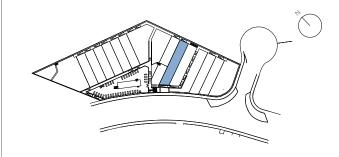
CONSTRUCTED AREAS

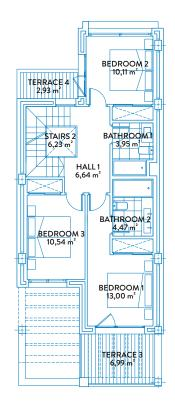
Townhouse area	139,34 m²
Basement area	59,40 m²
Solarium area	46,35 m²
Terrace area	115,44 m²
Garden area	18,85 m²

USEFUL AREAS

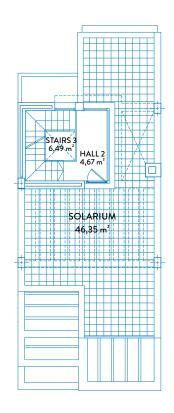
Townhouse area	112,81	m²
Basement area	52,47	m²

Useful area	124,09 m²
Constructed area	153,27 m²





FIRST FLOOR



SOLARIUM



TOWNHOUSE 6 TIPE A FIRST FLOOR & SOLARIUM



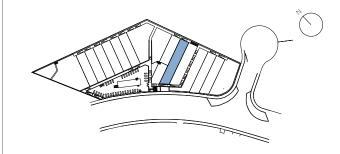
CONSTRUCTED AREAS

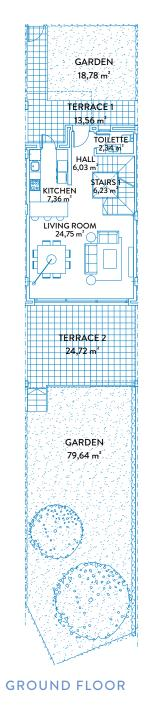
Townhouse area	139,34 m²
Basement area	59,40 m²
Solarium area	46,35 m²
Terrace area	115,44 m²
Garden area	18,85 m²

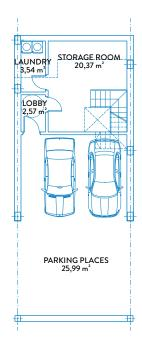
USEFUL AREAS

Townhouse area	112,81 m	2
Basement area	52,47 m	2

Useful area	124,09 m²
Constructed area	153,27 m²







BASEMENT



TOWNHOUSE **7**TIPE **A**



GROUND FLOOR & BASEMENT



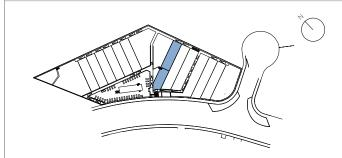
CONSTRUCTED AREAS

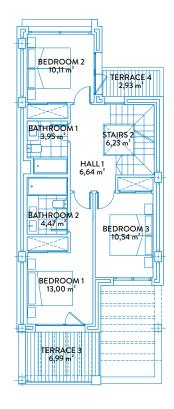
Townhouse area	139,34 m²
Basement area	59,40 m²
Solarium area	46,35 m²
Terrace area	48,20 m²
Garden area	98,42 m²

USEFUL AREAS

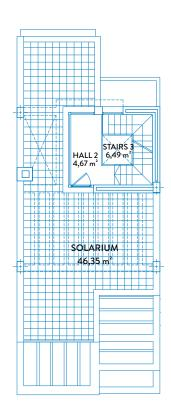
Townhouse area	112,81	m²
Basement area	52,47	m²

Useful area	124,09	m²
Constructed area	153,27	m^{2}





FIRST FLOOR



SOLARIUM



TOWNHOUSE 7 TIPE A FIRST FLOOR & SOLARIUM



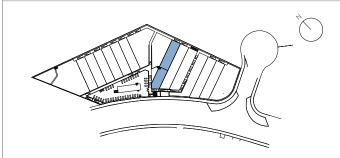
CONSTRUCTED AREAS

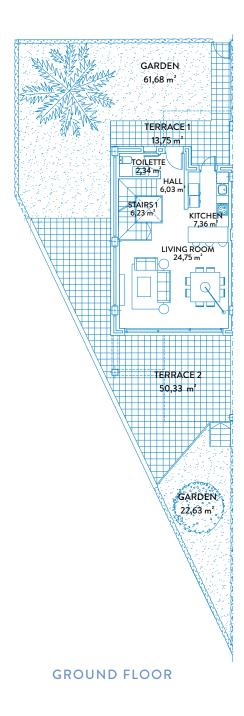
139,34 m²
59,40 m²
46,35 m²
48,20 m²
98,42 m²

USEFUL AREAS

Townhouse area	112,81 m	2
Basement area	52,47 m	2

Useful area	124,09 m²
Constructed area	153,27 m²







BASEMENT



TOWNHOUSE 8 TIPE A1



GROUND FLOOR & BASEMENT



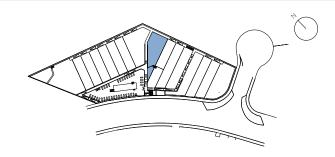
CONSTRUCTED AREAS

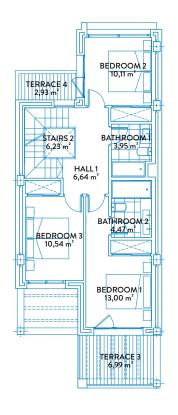
Townhouse area	144,89 m²
Basement area	59,40 m²
Solarium area	46,35 m²
Terrace area	74,00 m²
Garden area	84,31 m²

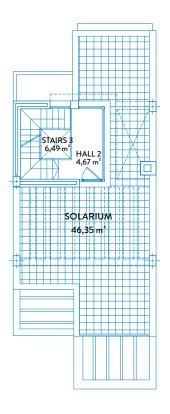
USEFUL AREAS

Townhouse area	112,81	m²
Basement area	52,47	m²

Useful area	124,09 m²
Constructed area	159,38 m²









TOWNHOUSE 8 TIPE A1 FIRST FLOOR & SOLARIUM



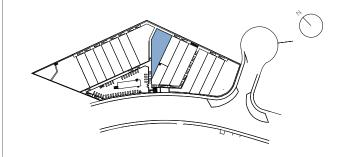
CONSTRUCTED AREAS

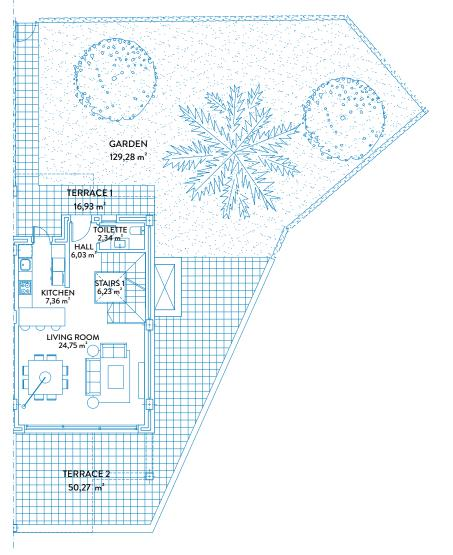
Townhouse area	144,89 m
Basement area	59,40 m
Solarium area	46,35 m
Terrace area	74,00 m
Garden area	84,31 m

USEFUL AREAS

Townhouse area	112,81	m²
Basement area	52,47	m²

Useful area	124,09 m²
Constructed area	159,38 m²











TOWNHOUSE 9 TIPE B1



GROUND FLOOR & BASEMENT



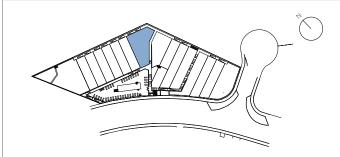
CONSTRUCTED AREAS

143,94 m²
59,40 m²
51,11 m²
79,16 m²
129,28 m²

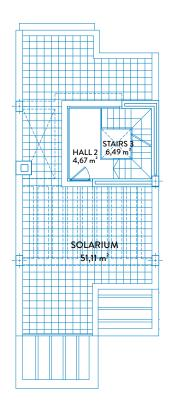
USEFUL AREAS

Townho	ouse area	112,81	m²
Baseme	ent area	52,47	m²

Useful area	124,09 m²
Constructed area	15.8 33 m ²









TOWNHOUSE 9 TIPE **B1**FIRST FLOOR & SOLARIUM



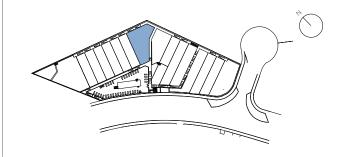
CONSTRUCTED AREAS

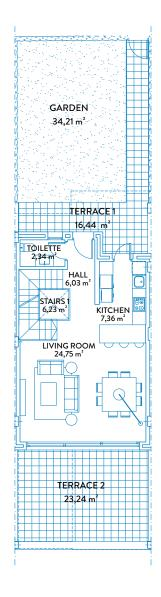
Townhouse area	143,94 m
Basement area	59,40 m
Solarium area	51,11 m
Terrace area	79,16 m
Garden area	129,28 m

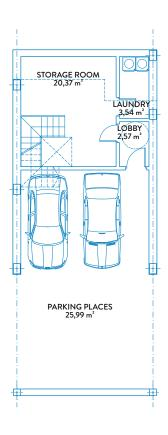
USEFUL AREAS

Townhouse area	112,81	m²
Basement area	52,47	m²

Useful area	124,09 m²
Constructed area	158,33 m²







BASEMENT

GROUND FLOOR



TOWNHOUSE 10 TIPE B



GROUND FLOOR & BASEMENT



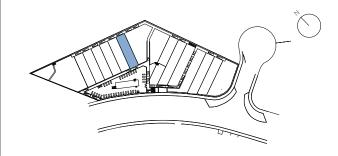
CONSTRUCTED AREAS

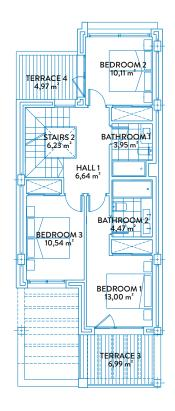
Townhouse area	139,34 m²
Basement area	59,40 m²
Solarium area	51,11 m²
Terrace area	51,64 m²
Garden area	34,21 m²

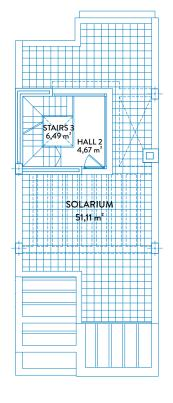
USEFUL AREAS

Townhouse area	112,81	m²
Basement area	52,47	m²

Useful area	124,09 m²
Constructed area	159,38 m²









TOWNHOUSE 10 TIPE B FIRST FLOOR & SOLARIUM



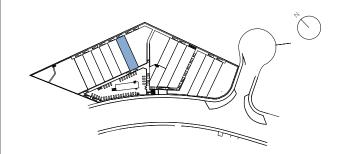
CONSTRUCTED AREAS

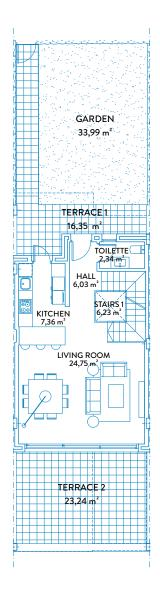
Townhouse area	139,34 m
Basement area	59,40 m
Solarium area	51,11 m
Terrace area	51,64 m
Garden area	34,21 m

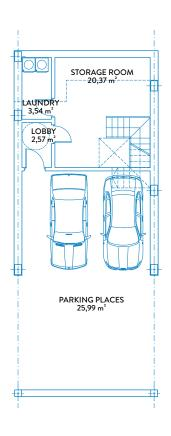
USEFUL AREAS

Townhouse area	112,81	m²
Basement area	52,47	m²

Useful area	124,09 m²
Constructed area	159,38 m²







BASEMENT

GROUND FLOOR



TOWNHOUSE 11 TIPE B



GROUND FLOOR & BASEMENT



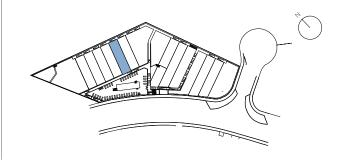
CONSTRUCTED AREAS

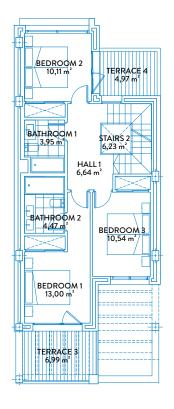
Townhouse area	139,34 m²
Basement area	59,40 m²
Solarium area	51,11 m²
Terrace area	51,55 m²
Garden area	33,99 m²

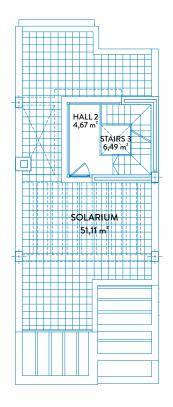
USEFUL AREAS

Townhouse area	112,81	m²
Basement area	52,47	m²

Useful area	124,09 m²
Constructed area	153,27 m ²









TOWNHOUSE 11 TIPE B FIRST FLOOR & SOLARIUM



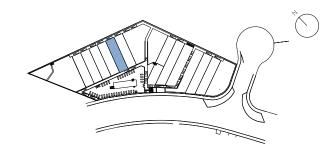
CONSTRUCTED AREAS

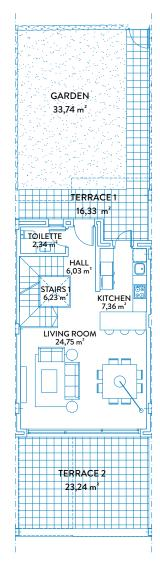
Townhouse area	139,34 m²
Basement area	59,40 m²
Solarium area	51,11 m²
Terrace area	51,55 m²
Garden area	33,99 m²

USEFUL AREAS

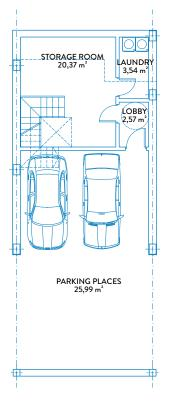
Townhouse area	112,81	m²
Basement area	52,47	m²

Useful area	124,09 m²
Constructed area	153,27 m²





GROUND FLOOR



BASEMENT



TOWNHOUSE 12 TIPE B



GROUND FLOOR & BASEMENT



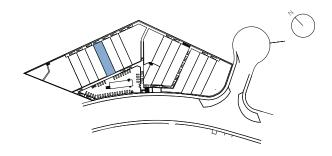
CONSTRUCTED AREAS

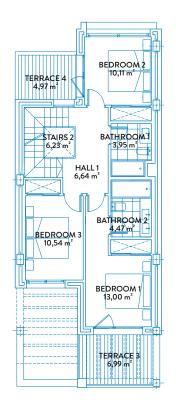
139,34 m²
59,40 m²
51,11 m²
51,53 m²
33,74 m²

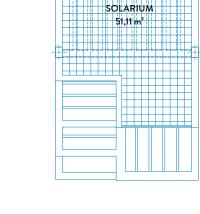
USEFUL AREAS

Townho	ouse area	112,81	m²
Baseme	ent area	52,47	m²

Useful area	124,09 m²
Constructed area	153,27 m²







STAIRS 3 6,49 m² HALL 2 4,67 m²

FIRST FLOOR SOLARIUM



TOWNHOUSE 12 TIPE B FIRST FLOOR & SOLARIUM



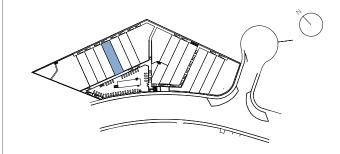
CONSTRUCTED AREAS

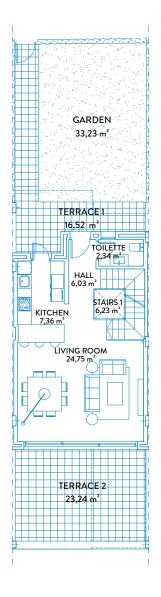
Townhouse area	139,34 m²
Basement area	59,40 m²
Solarium area	51,11 m²
Terrace area	51,53 m²
Garden area	33,74 m²

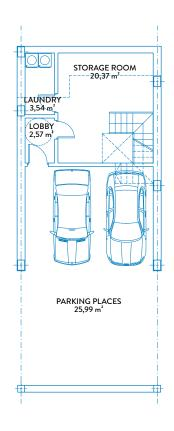
USEFUL AREAS

Townhouse area	112,81	m²
Basement area	52,47	m²

Useful area	124,09 m²
Constructed area	153,27 m²







BASEMENT

GROUND FLOOR



TOWNHOUSE 13

TIPE B

GROUND FLOOR & BASEMENT



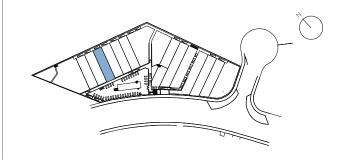
CONSTRUCTED AREAS

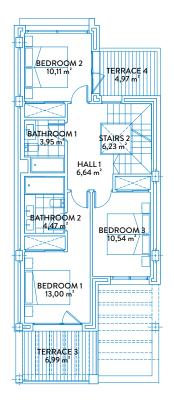
Townhouse area	139,34 m²
Basement area	59,40 m²
Solarium area	51,11 m²
Terrace area	51,72 m²
Garden area	33,23 m²

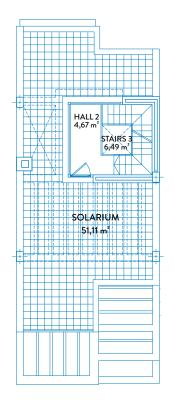
USEFUL AREAS

Townhouse area	112,81	m²
Basement area	52,47	m²

Useful area	124,09 m²
Constructed area	153,27 m²









TOWNHOUSE 13 TIPE B FIRST FLOOR & SOLARIUM



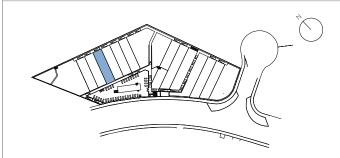
CONSTRUCTED AREAS

Townhouse area	139,34	m
Basement area	59,40	m
Solarium area	51,11	m
Terrace area	51,72	m
Garden area	33,23	m

USEFUL AREAS

Townhouse area	112,81	m²
Basement area	52,47	m²

Useful area	124,09 m²
Constructed area	153,27 m²





GROUND FLOOR



BASEMENT



TOWNHOUSE **14**TIPE **B**



GROUND FLOOR & BASEMENT



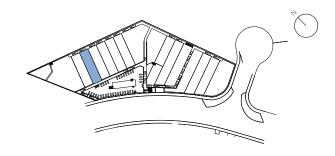
CONSTRUCTED AREAS

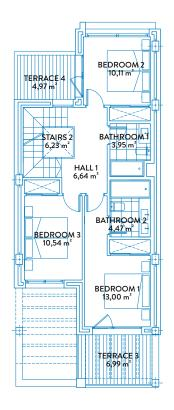
Townhouse area	139,34 m
Basement area	59,40 m
Solarium area	51,11 m
Terrace area	51,72 m
Garden area	33,02 m

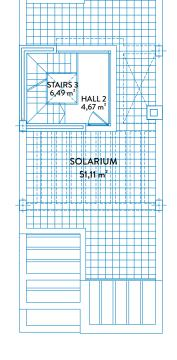
USEFUL AREAS

Townhouse area	112,81 m	2
Basement area	52,47 m	2

Useful area	124,09 m²
Constructed area	153,27 m²









TOWNHOUSE 14 TIPE B FIRST FLOOR & SOLARIUM



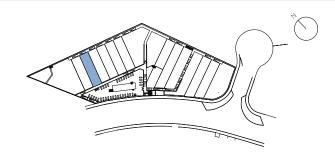
CONSTRUCTED AREAS

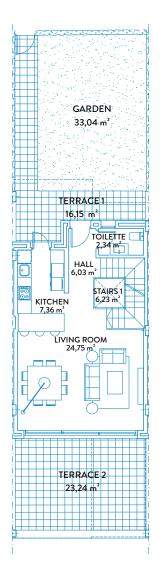
Townhouse area	139,34	m
Basement area	59,40	m
Solarium area	51,11	m
Terrace area	51,72	m
Garden area	33,02	m

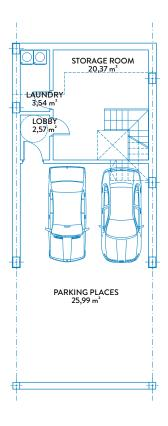
USEFUL AREAS

Townhouse area	112,81	m²
Basement area	52,47	m²

Useful area	124,09 m²
Constructed area	153,27 m²







BASEMENT

GROUND FLOOR



TOWNHOUSE **15**TIPE **B**



GROUND FLOOR & BASEMENT



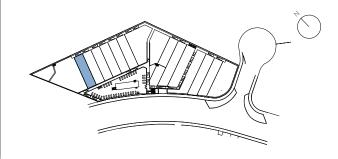
CONSTRUCTED AREAS

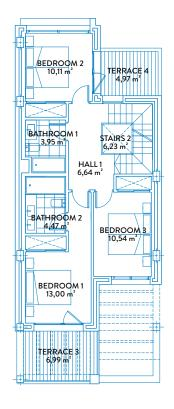
139,34 m²
59,40 m²
51,11 m²
51,35 m²
33,04 m²


USEFUL AREAS

Townhouse area	112,81	m²
Basement area	52,47	m²

Useful area	124,09 m²
Constructed area	153,27 m ²









TOWNHOUSE 15 TIPE B FIRST FLOOR & SOLARIUM



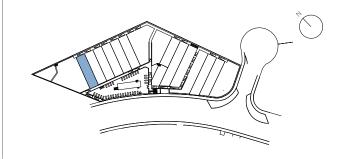
CONSTRUCTED AREAS

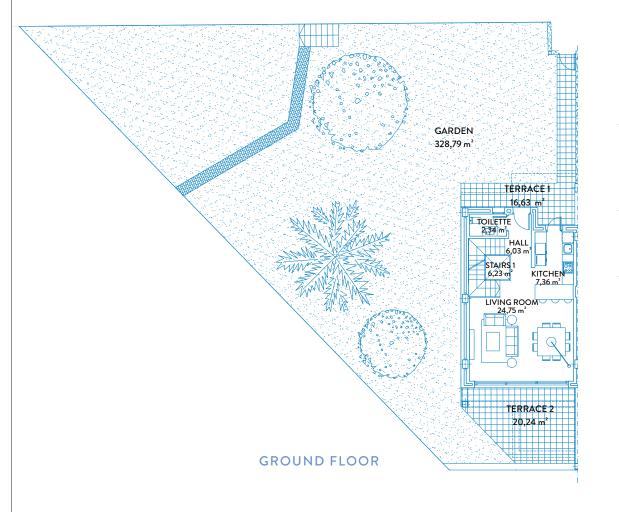
Townhouse area	139,34 m²
Basement area	59,40 m²
Solarium area	51,11 m²
Terrace area	51,35 m²
Garden area	33,04 m²

USEFUL AREAS

Townhouse area	112,81 m²
Basement area	52,47 m ²

Useful area	124,09 m²
Constructed area	153,27 m²









TOWNHOUSE **16**TIPE **B2**



GROUND FLOOR & BASEMENT



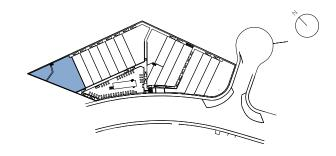
CONSTRUCTED AREAS

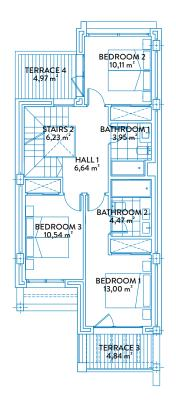
Townhouse area	143,94 m²
Basement area	59,40 m²
Solarium area	51,11 m²
Terrace area	46,68 m²
Garden area	328,79 m²

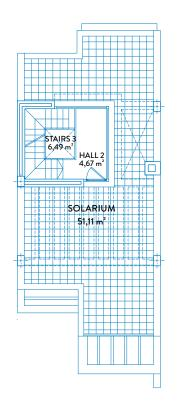
USEFUL AREAS

Townhouse area	112,81	m²
Basement area	52,47	m²

Useful area	124,09	m²
Constructed area	158,33	m²









TOWNHOUSE 16 TIPE B2 FIRST FLOOR & SOLARIUM



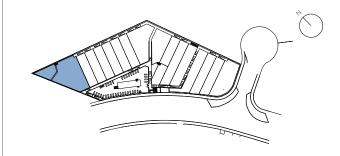
CONSTRUCTED AREAS

Townhouse area	143,94 m ²
Basement area	59,40 m ²
Solarium area	51,11 m ²
Terrace area	46,68 m ²
Garden area	328,79 m ²

USEFUL AREAS

Townhouse area	112,81 m²
Basement area	52,47 m ²

Useful area	124,09 m²
Constructed area	158,33 m²





Information and graphic material are purely informative and have no contractual value. They may be subject to changes due to technical or legal requirements or by initiative of the Project Management team. Gardening, decoration and furniture are for the purpose of decoration and are non-binding. The remaining information referring to the Royal Decree 218/2005 from the Andalusian Government is available in our offices.